

TABLE OF CONTENTS

SL NO.	TITLE	PAGE NO.
A1.	INFRASTRUCTURE AND PATIENT CARE	8-21
Α.	DEPARTMENT OF PERIODONTICS	8
В.	DEPARTMENT OF CONSERVATIVE DENTISTRY AND ENDODONTICS	10
C.	DEPARTMENT OF ORAL PATHOLOGY AND MICROBIOLOGY	12
D.	DEPARTMENT OF PROSTHODONTICS	14
E.	DEPARTMENT OF ORAL MEDICINE AND RADIOLOGY	16
F.	ORAL AND MAXILLOFACIAL SURGERY	17
G.	DEPARTMENT OF PUBLIC HEALTH DENTISTRY	19
H.	DEPARTMENT OF PEDODONTICS AND PREVENTIVE DENTISTRY	20
Ι.	DEPARTMENT OF ORTHODONTICS AND DENTOFACIAL ORTHOPAEDICS	21
B1.	FACILITIES FOR TECHING- LEARNING - LECTURE HALLS	22
2.	AUDIO VISUAL ROOM	23
3.	ICT ENABLED CLASSROOMS	24
4.	SEMINAR ROOM DEPT OF PROSTHODONTICS	25

(Founded by : Ananda Social & Educational Trust) ISO 9001:2015 CERTIFIED

Affiliated to Rajiv Gandhi University of Health Sciences Recognised by Dental Council of India

5.	SEMINAR ROOM DEPT OF ORTHODONTICS	25
6.	SEMINAR ROOM DEPT OF ORAL SURGERY	26
7.	SEMINAR ROOM DEPT OF OMDR	26
8.	SEMINAR ROOM DEPT OF CONSERVATIVE & ENDODONTICS	27
9.	SEMINAR ROOM DEPT OF PUBLIC HEALTH DENTISTRY	27
10.	SEMINAR ROOM DEPT OF PEDODONTICS	28
11.	SEMINAR ROOM DEPT OF PERIODONTICS	29
12.	DEPT OF CONSERVATIVE PRE-CLINICAL UG LAB	30
13.	DEPT OF CONSERVATIVE PRE-CLINICAL PG LAB	31
14.	DEPT OF PROSTHODONTICS PRE-CLINICAL UG LAB	32
15.	DEPT OF PROSTHODONTICS PRE-CLINICAL PG LAB	33
16.	DEPT OF ORTHODONTICS & PAEDODONTICS PRE-CLINICAL UG LAB	34
	P.P.P.	

(Founded by : Ananda Social & Educational Trust) ISO 9001:2015 CERTIFIED

Affiliated to Rajiv Gandhi University of Health Sciences Recognised by Dental Council of India

17.	DEPT OF ORTHODONTICS & PAEDODONTICS PRE-CLINICAL PG LAB	35
18.	BASIC LIFE SUPPORT	36
19.	DENTAL MUSEUM	37
20.	DEPT OF MICROBIOLOGY	39
21.	MICROBIOLOGY PRACTICAL HALL	40
22.	MICROBIOLOGY MUSEUM	42
23.	DEPT OF PATHOLOGY	48
24.	PATHOLOGY PRACTICAL HALL	49
25.	PATHOLOGY MUSEUM	51
26.	DEPT OF PHARMACOLOGY	55
27.	PHARMACOLOGY PRACTICAL HALL	56
28.	DEPT OF BIOCHEMISTRY	58
M.R. Ambedkar Dental College & Hospital Bengaluru - 560 005		



(Founded by : Ananda Social & Educational Trust) ISO 9001:2015 CERTIFIED

Affiliated to Rajiv Gandhi University of Health Sciences Recognised by Dental Council of India

1/36, Cline Road, Cooke Town, Bengaluru - 560 005 Ph: 080 - 2546 0747 www.mradc.in

29.	BIOCHEMISTRY LABORATORY	59
30.	DEPT OF PHYSIOLOGY	62
31.	PHYSIOLOGY PRACTICAL HALL	63
32.	DEPT OF ANATOMY	64
33.	ANATOMY DISECTION HALL	65
34.	ANATOMY MUSEUM	67
35.	HEMATOLOGY	71
36.	PROSTHODONTIC CERAMIC LAB	72
37.	PROSTHODONTIC CASTING LAB	73
38.	CONSERVATIVE DENTISTRY CERAMIC LAB	74
39.	CONSERVATIVE DENTISTRY CASTING LAB	76
40.	ORAL MEDICINE & RADIOLOGY UG AND PG	78
	P.P.P. PRINCIPA M.R. Ambedkar Dental Co Bengaluru - 56	ellege & Hospital

TAL CO

(Founded by : Ananda Social & Educational Trust) ISO 9001:2015 CERTIFIED

Affiliated to Rajiv Gandhi University of Health Sciences Recognised by Dental Council of India

41.	ORAL & MAXILLOFACIAL SURGERY UG AND PG CLINIC	79
42.	PUBLIC HEALTH DENTISTRY UG AND PG CLINIC	80
43.	ORTHODONTICS & DENTOFACIAL ORTHOPEDICS UG AND PG CLINICS	81
44.	PERIODONTICS UG AND PG CLINIC	82
45.	ORAL &MAXILLOFACIAL PATHOLOGY AND MICROBIOLOGY	83
46.	PROSTHODONTICS, CROWN & BRIDGE – PG & UG CLINIC	84
47.	CONSERVATIVE DENTISTRY & ENDODONTICS - PG & UG CLINIC	85
48.	PAEDODONTICS & PREVENTIVE DENTISTRY - PG & UG CLINIC	86
49.	MAJOR OT THEATRE	87
50.	MINOR OT THEATRE	87
51.	INTENSIVE CARE UNIT	88
52.	MALE WARDS AND FEMALE WARDS	89



(Founded by : Ananda Social & Educational Trust) ISO 9001:2015 CERTIFIED

Affiliated to Rajiv Gandhi University of Health Sciences Recognised by Dental Council of India

53.	0RAL IMPLANTOLOGY CLINICS	90
54.	GERIATRIC CLINIC	91
55.	COMPREHENSIVE DENTAL CLINIC	92
56.	SPECIAL HEALTH CARE NEEDS CLINIC	93
57.	TOBACCO CESSATION CLINIC	94
58.	ESTHETIC CLINIC	95
59.	FORENSIC DENTISTRY	96
60.	LASER CLINIC	97
61.	PRIMARY HEALTH CARE CENTRES	98
62.	MOBILE DENTAL VAN	103
63.	LIBRARYUNDERGRADUATE SECTION	106
64.	LIBRARY POSTGRADUATE SECTION dkgr Dental Cellege Bengaluru - 560 005	&1¦0j7tal

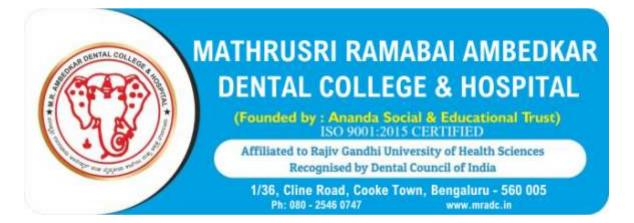
(Founded by : Ananda Social & Educational Trust) ISO 9001:2015 CERTIFIED

Affiliated to Rajiv Gandhi University of Health Sciences Recognised by Dental Council of India

65.	LIBRARY FACULTY SECTION	108
66.	PERSONAL READING ROOM	109
67.	DIGITAL LIBRARY	111
68.	PHOTOCOPYING SECTION	112
69.	NEWS PAPER READING ROOM	113
70.	SOFTWARES	114
71.	ICT ENABLED AUDITORIUM	117
72.	SKILL LAB AND SIMULATION CENTRE	118
73.	EQUIPMENT PHOTOS AS PER DCI	133-151







INFRASTRUCTURE AND PATIENT CARE


DEPARTMENT OF PERIODONTICS

The Department of Periodontics, M.R. Ambedkar Dental College and Hospital, is equipped with excellent infrastructure solely concerned with superior patient care and well-being with a sustainable healthcare system. The department is laden with several fully-functional dental chairs which enables us to treat multiple patients at the same time.

Critical importance is given to sterilization of instruments, equipment and even the dental chambers for which Autoclave Sterilizing System, Dental UV Chamber, HEPA Filters and several chemicaldisinfection solutions are used in the department.

The department OPD is facilitated by an ample set of diagnostic instruments containing mouth mirrors, explorers, probes etc. Examination and Surgical Gloves of different sizes, DisposableSyringes, Mouth Masks, Protective Head Caps are also provided.

All the required surgical instruments including Curettes, Knives, BPHandles and Blades, Scissors, Suture Materials, Bone Mills and Rongeurs etc. are stocked in the department. Needle Holders, CottonHolders, Tweezers, Kidney Trays, Glasses, Bowls, Dappen dish, TestTubes, Suction Tips, Glass Slides etc. are also present. Hand scalers and power-driven scalers are kept in bulk for providing oralprophylaxis. There is no scarcity even in treatment materials such asdifferent bone graft materials, membranes for regenerativeprocedures, periodontal dressing materials etc.

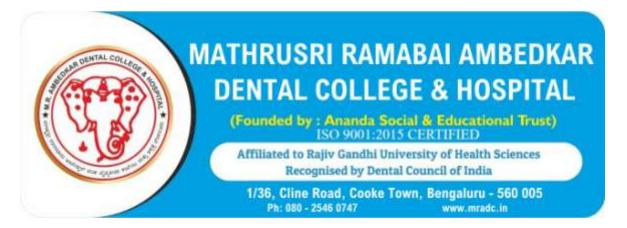


The Department is equipped with a PRF Machine, a pair of DentalLoupes along with a Laser Unit and Electrocautery Kit to facilitate treatment of patients in more advanced ways.

The Department gives indispensable importance towards patient care and treatment. Each patient stepping into the department is provided with undivided attention towards their concerns and problems. As soon as they arrive, they are called into the OPD section where their chief complaints and brief history are noted down. Considering their diagnosis after proper investigations, they are divided into non-surgical or surgical treatment cases. Simple treatment cases which can be treated with oral prophylaxis alone are allotted to Final Year Under-Graduates and House Surgeons. Patients requiring scaling and root planing are given to First Year PG Students whereas those patients needing further surgical interventions like Flap Surgeries, Regenerative Procedures, Implants etc. are either allotted to Second Year or Third Year PG Students. Patients who are medically compromised and require special care are treated by PG Students under the thorough guidance of Senior Staff. All cases, regardless of the condition, are scrutinized by Staffs throughout their treatment procedures.



P.R.P.L PRINCIPAL M.R. Ambedkar Dental Callege & Hospital Bengaluru - 560 005



DEPARTMENT OF CONSERVATIVE DENTISTRY AND ENDODONTICS

This is most sought out department by general patients in dentistry for getting theirteeth restoration, RCT and esthetic correction.

The department of conservative and endodontics can be divided into 4 sectionsbased on the type of treatment being done:

- Conservative dentistry
- Endodontics
- Aesthetic dentistry
- Micro endodontics

Conservative dentistry deals with the study, diagnosis and integrated management of diseases of the teeth.

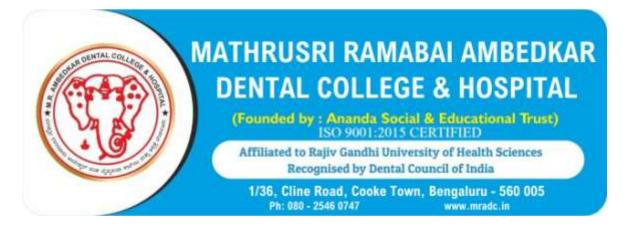
Endodontics deals with diseases and injuries of enamel, dentine and the dental pulp (involve root canal treatment and post and core whenever required).

Esthetic dentistry is a branch of conservative dentistry which deals with the correction of dental anomalies like spacing between the teeth, malformed tooth (smile designing), tooth discoloration (bleaching) which leads to enhanced confidence of the patient within oneself which gives them social confidence.

Micro-dentistry is the most advanced branch of conservative dentistry and endodontics which involves the use of microscope to study the intricate structures of the tooth which helps in better diagnosis and treatment planning leading to successful outcome of the treatment.

Advantages of microscopic endodontics involves the identification⁰⁰ of missed canals, retrieval of separated instrument in the root canal, identification of micro





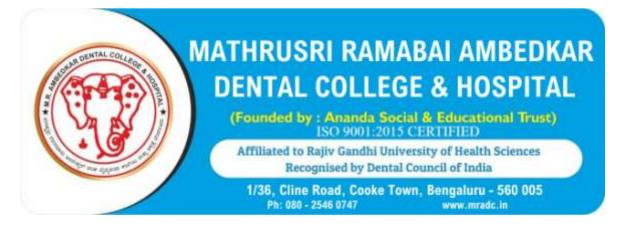
cracks in the tooth structures whose presence is not favorable for good treatment outcome. Services offered:

- Emergency Dental Treatment
- Aesthetic treatment and Restorative Treatment Amalgam, GIC and composites
- Inlays/Onlays metal, ceramic and composite
- Crowns Metal, Porcelain fused to metal, full ceramic crowns, Endocrowns
- Root Canal Treatment
- Endodontic Retreatment
- Endodontic Surgery
- Management of Traumatic Dental Injuries
- Management of Endodontic-Periodontic lesions
- Full mouth Rehabilitation
- Vital Pulp Therapy
- Regenerative Pulp Therapy
- Veneers
- Vital and Non-Vital Bleaching
- Crown Lengthening



P.R.P.

M.R. Ambedkar Dental College & Hospital Bengaluru - 560 005



DEPARTMENT OF ORAL PATHOLOGY AND MICROBIOLOGY

Teaching learning: The department facilitates with various high-endequipment required for teachingprocess, patient care as well as research.

For undergraduate teaching:

□ Microscopes for undergraduates (Total 91, 74 monocular, 17 binocular). These are used forfocusing normal dental histological slides and pathological slides of teeth and diseases for thestudents.

□ OHP Projectors - As an audio-visual aid for viewing of a small document or images/pictures.

□ LCD Projectors with screen- For power point presentation and images.

Museumto show tooth and pathological specimens, casts and models for the students

For post graduate teaching:

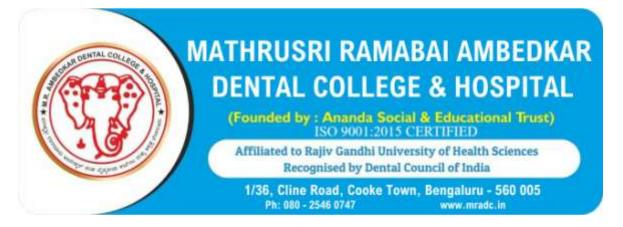
□ With above mentioned facilities, the department is well equipped with Penta head research microscope so that it enables teaching and observing the slides simultaneously for the betterunderstanding of the subject for the students by the faculty.

□ StereomicroscopeHelpful tool for research purposes.

PRINCIPAL M.R. Ambedkar Dental College & Hospital Bengaluru - 560 005

□ Research microscope facilitiesPolarising microscope, phase contrast microscope, fluorescent microscope with image analysis software for capturing photomicrographs of histopathologicalslides for use in case presentation/paper/poster presentation/publications.

□ Immunohistochemical labImmunohistochemical analysis



□ Deep freezerserves as an aid for storing samples for research projects.

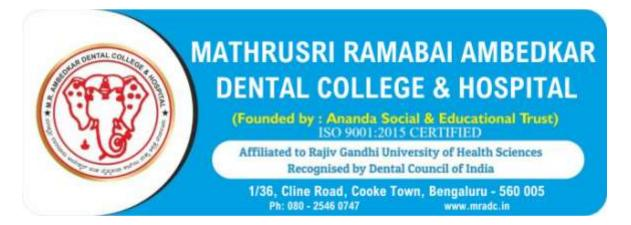
Patient care-

They provide several services which includes routine blood sugar, complete blood count, bleeding time, clotting time. Blood grouping HBsAg, HIV, RFT, Hb, ESR, histopathologic interpretation and diagnosis of cytological smears and biopsies for lesion in oral and para oral structures using routine and special stains.

Overall, this department is spread across 2500 sq. ft with 5 dental chairs, haemtology lab measuring 350 sq. ft with Dental anatomy and dental histology lab measuring 2300 sq. ft.



P.R.P.L PRINCIPAL M.R. Ambedkar Dental College & Hospital Bengaluru - 560 005




DEPARTMENT OF PROSTHODONTICS

The department of Prosthodontics offers rehabilitation of clinical conditions associated with missing or deficient teeth and/or contiguous maxillofacial tissues. Apart from the conventional treatment modalities like fixed, removable and implant prostheses, they provide specialized treatment procedures like implant supported prostheses, restoration of defects of the face and neck with maxillofacial reconstructive prostheses, treatment of temporomandibular joint disorders and the fabrication of adjunct prostheses like radiation protection stents. The Department of Prosthodontics aims to conduct high quality dental education programs at undergraduate and postgraduate level to help foster acquisition of knowledge in clinical science and research.

Equipped with an advanced implant clinic, geriatric clinic, a state-of-the-art ceramic casting lab and the advantage of adequate patient in flow, the department facilitates the provision of comprehensive and specialized oral health care across all socio-economic groups andcreates an ideal platform for teaching, learning, demonstration and clinical practice. For the education of undergraduate students, the department is equipped with the required paraphernalia including heavy duty lathes and polishers, micro motors for fine work, Ney, Jelenko and William surveyors, dewaxing machines and acrylisers. The undergraduatelaboratory with a capacity of 100 students has been equipped to train themin Pre-clinical Prosthodontics in the first and second year of their course. The department also provides a stereomicroscope to facilitate detailed clinical and laboratory work and to encourage research activities. The department of Prosthodonticsprovides updated dental chairs, semi adjustable articulator (Hanau, SAM, Dentatus) for the post graduate education in order to practice specialized treatments like balanced P.R.P.L P occlusion and full mouth rehabilitations.



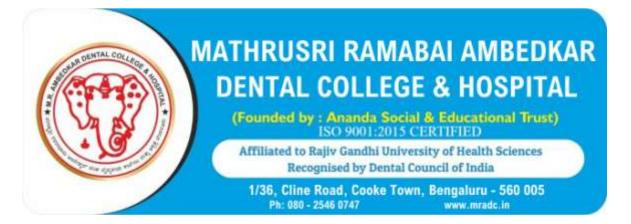
PRINCIPAL M.R. Ambedkar Dental Cellege & Hospital Bengaluru - 560 005



The department library is stocked with adequate reading material including textbooks, journals and dissertations which can be issued to the students for the purpose of reference and research. A seminar room with audio visual aids is available for seminar presentations, discussions and journal clubs as prescribed by the RGUHS/ DCI curriculum and for demonstrations and extra hours and discussions conducted for slow learners. A well-equipped laboratory with a separate plaster section, metal casting section and ceramic laboratory is present in the department. There are skilled technicians available during college hours for added support and quick processing of crowns and dentures. The faculty provide demonstration of metal casting and ceramic building in the laboratory for undergraduate students to enable easier understanding. The department also organizes Professional Enrichment Programs, workshops and conducts research activities in order to keep the faculty as well as students abreast with the latest advancements and innovations in Prosthodontics and Implantology. As a part of community service, the Department treats patients under the Dantabhagya scheme, in the college, in selected government hospitals and rural health centers for the geriatric population. Various treatments in remote locations are carried out by the post graduate students with the support of undergraduate students, under the supervision of faculty.

> P.R.P. PRINCIPAL M.R. Ambedkar Dental College & Hospital Bengaluru - 560 005





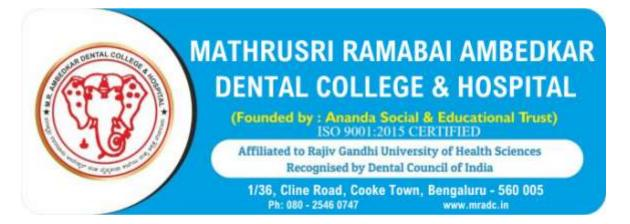
DEPARTMENT OF ORAL MEDICINE AND RADIOLOGY

The clinical section in the Department of Oral Medicine is equipped to examine patients for various oral diseases. Patients with deleterious habits are counselled, educated, and motivated todiscontinue the same. Apart from the commonly occurring dental caries, pulp and periapical diseases and periodontal diseases, many cases of potentially malignant disorders, oral cancer, orofacial pain, TMJ disorders, salivary gland disorders, developmental anomalies, maxillofacialtrauma etc. are diagnosed and medically managed in the department. Special care is taken forpatients with systemic diseases by referring them for relevant investigations and to the concerned physician/specialist for opinion and consent for various dental procedures. The Department also runs an Orofacial Pain Clinic and a Forensic Dentistry Research Center. Cases are followed up at regular intervals to assess patient's response to treatment. A seminar room equipped with audio-visual aids for academic discussions and an up-to-date department library is attached to the department.

The Oral and Maxillofacial Radiology section is well equipped with intraoral x-ray machines and extra-oral x-ray machines. There is provision for both manual and automatic processing.

The Digital Imaging section has Intra oral Vista Scan, Radiovisiography system RVG Kodak5000, Extra oral Kodak 8000C, Carestream 8100C, Digital Panoramic and Cephalometric systemwith Laser imager and a recently added CBCT machine. These machines are extensively used for diagnosis, treatment planning andresearch projects by postgraduates and staff of the institution.

P.P.P. PRINCIPAL M.R. Ambedkar Dental College & Hospital Bengaluru - 560 005



ORAL AND MAXILLOFACIAL SURGERY

Introduction: Oral and Maxillofacial Surgery is a specialty of dentistry that deals with Diagnosis andManagement of Diseases of Oral and Maxillofacial region (The Face, Jaw and Neck areas). An Oral and Maxillofacial Surgeon specializes in the Identification and Clinical diagnosis of the diseases pertaining to the head and Neck region using various radiological and laboratory investigations. The Department hascontributed in imparting theoretical and practical knowledge to the Undergraduates and Postgraduates in the field of Oral Anatomy, Exodontia, Minor Oral surgical procedures, Facial trauma, Head and Neckpathologies, Dental implants and Orthognathic surgeries (Facial cosmetic surgery). There is also anoperating room under general anesthesia where various procedures are done. The Department faculties who are involved in teaching, guiding and mentoring students use various comprehensiveteaching aides such as: Videos, charts, Models, Smart boards and Power point presentations. Chair-sidedemonstration of various clinical procedures is also given to the students.

The department is also equipped with advanced equipment like -

□ Ultrasonic Bone Surgery Unit

 Dental Implant Units – (Includes Physiodispenser, Direct & amp; Indirect Sinus Lift Kits)

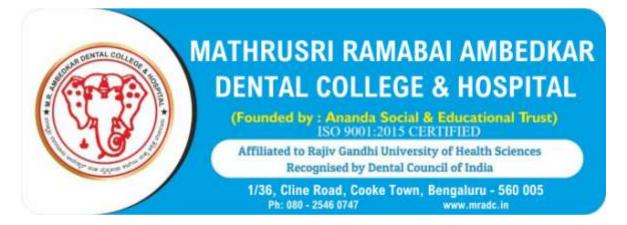
- □ Oscillating Saw System for Orthognathic Surgeries.
- Surgical Diathermy and Cautery Units
- □ Lab Centrifuge for PRP & amp; PRF preparation

A CONTRACTOR OF CONTRACTOR OF



SERVICES OFFERED:

They are specialized in treating the below mentioned procedures -



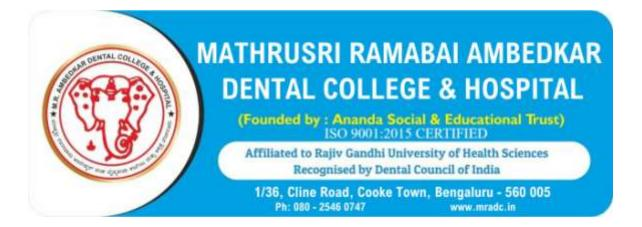
Minor surgical procedures major surgical procedures include:

- · Dental Extractions
- · Oral Cancer
- · Wisdom tooth surgery
- Complex Maxillofacial fractures
- Biopsy
- Orthognathic surgeries
- Dental cysts
- Facial space infections
- · Dentoalveolar Fractures
- Temporomandibular Joint disorders
- · Dental implants

All the Major surgical procedures are performed in its own Department OperationTheatre under general anesthesia and also in Dr. B R Ambedkar Medical College.



P.R.P. PRINCIPAL M.R. Ambedkar Dental College & Hospital Bengaluru - 560 005



DEPARTMENT OF PUBLIC HEALTH DENTISTRY

Public Health Dentistry is the discipline of dentistry that focuses on prevention of oraldisease and promotion of oral health. The clinical section in the department of Public HealthDentistry is equipped to examine and treat patients for various oral diseases.

Dental camps are conducted regularly to screen for any potential oral health risks and treat thepatients. Special care is taken for patients with complex dental treatment by referring them forrelevant investigations and for various dental procedures. The health education on oral hygiene, maintenance and disease prevention is provided to the beneficiaries in all the outreach programs.

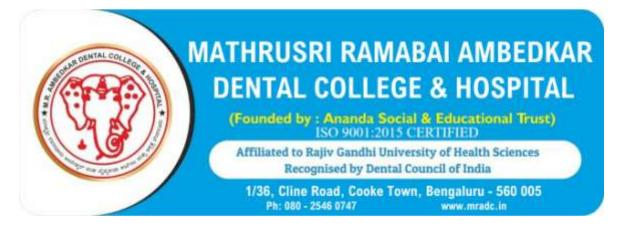
A mobile dental van facility is available along with two portable dental chairs and a portable x-ray machine which are used for the outreach programs. Preventive procedures such as pit andfissure sealants, atraumatic restorative treatments, preventive resin restorations and topicalfluoride applications are done.

The satellite centers attached to our department are located at Kodigehalli, Rural health training centre (RHTC) Halasuru, Kanakapura Taluk, AMC Unit, RK Mutt, Spastic Society of Karnataka and Doddamaralwadi. Special children are treated at Spastic Society and for any complex treatment, they are referred to the hospital.

The department has a Tobacco Cessation Centre (TCC) where patients with deleterious habitssuch as smoking, pan chewing, alcohol etc. are counseled, educated, and motivated to discontinuethe same.

The TCC unit has a carbon monoxide breath analyzer to check the carbon monoxide levels in thepatients and to monitor the status in the process of their





counseling to quit the deleterious habit. The patients are followed up at regular intervals to assess patient's response.

DEPARTMENT OF PEDODONTICS AND PREVENTIVE DENTISTRY

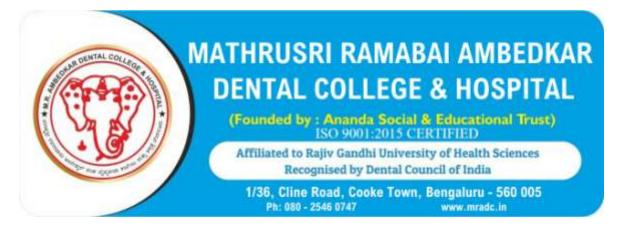
Department of Pedodontics and Preventive Dentistry treats children up to the age of 13 years including special children. The Department is accessible by wheel chair and stretcher using the elevator. Pediatric dental chairs are incorporated for better comfort. A colorful play area with toys and games and a television screen keeps the environment lively.

Patients can be treated under local anesthesia, conscious sedation and general anesthesia depending on their comfort and requirement. Nitrous oxide sedation and general anesthesia is done under the strict supervision of an anesthetist in the department or in the operation theatre in M R Ambedkar Dental College/ B R Ambedkar Medical College and Hospital.

Apart from the standard; special instruments and equipment include front loading sterilizer, ultrasonic cleaner, portable intra oral camera, digital radiovisiography, automatic developer and fixer unit, portable aerotar unit, hydrosolder, TENS, pressure moulding machine for mouthguards, thermoplastizied GP, Diode Soft tissue Laser Unit, Electrocautery, Surgical loupes etc. to facilitate easy treatment delivery are used.

A wet lab for under and post graduates equipped with a plaster dispenser, vibrator, model trimmers and heavy duty micromotor are present for preclinical work. A radiograph tracing table, seminar room and library keep the student abreast in the subject. A museum with fixed and removable appliances is displayed and a counseling room is present that helps the patients understand the importance of oral care.





The department also conducts regular dental camps to reach and treat underprivileged children.

DEPARTMENT OF ORTHODONTICS AND DENTOPACIAL ORTHOPAEDICS

The Department has great patient inflow giving the Post Graduate students an Opportunity to expand their clinical knowledge and experience by using various modalities of treatment.

The Department provides various treatments ranging from Growth modulation using Myofunctional and Orthopaedic appliances, Fixed functional appliances like AdvanSync, Powerscope, Forsus and other appliances fabricated in the wellequipped lab of the Department; Fixed Orthodontic therapy using the most advanced techniques in MBT, Self-ligation (DAMON system) with an option to choose between metal and ceramic brackets. Aesthetically appealing Orthodontic treatment such as Lingual Orthodontics and Clear aligners are also offered to the patients.

Temporary Anchorage Device are placed when needed to treat patients. Surgical Orthodontic procedures are also performed. Other facilities include

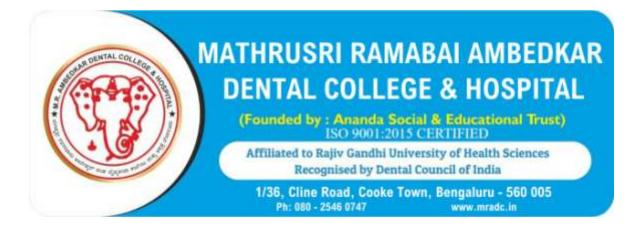
- Nemoceph software for Cephalogram, planning Orthognathic surgeries.
- Biostar for ESSIX retainers, to treat TMJ dysfunction and bruxism.
- Hydro solder used for Soldering various appliances.

The Department strives to live up to its motto of "Shaping minds, sculpting smiles."

In addition, all departments have a seminar room equipped with audio-visual aids for academic discussions and a well-stocked up-to-date department library that offer specialty-based material to upskill students both clinically and academically.



PRINCIPAL



Institution has adequate facilities for teaching - learning. viz., classrooms, laboratories, computing equipment.

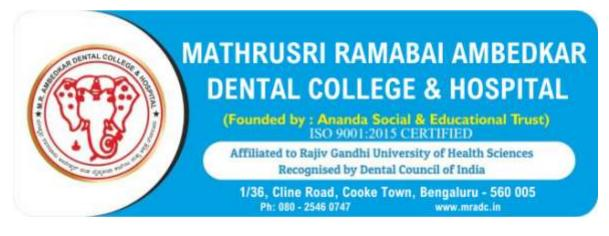
Lecture Halls – Our Lecture Halls are upgraded to ICT enabled smart classrooms as a part of our teaching program. Audiovisual aids are used in our curriculum delivery



LECTURE HALLS



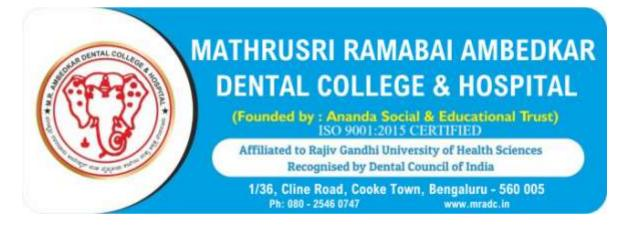
P. P. P. PRINCIPAL M.R. Ambedkar Dental College & Hospital Bengaluru - 560 005





AUDIO VISUAL ROOM



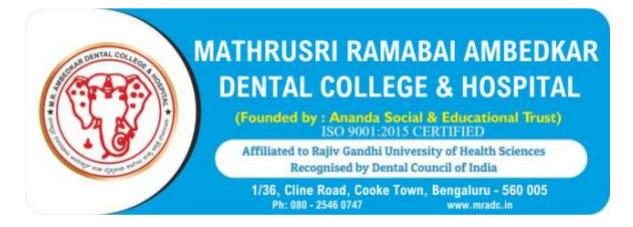


ICT ENABLED CLASSROOMS ICT enabled classrooms-Classrooms are well equipped with ICT enabled facilities to foster acquisition of knowledge.





PRINCIPAL M.R. Ambedkar Dental College & Hospital Bengaluru - 560 005



Seminar Room - Every department has a well-equipped seminar hall, where post graduate academic activities are carried out on regular basis. Departmental and interdepartmental seminars are also conducted in the seminar halls

SEMINAR ROOM – DEPT OF PROSTHODONTICS

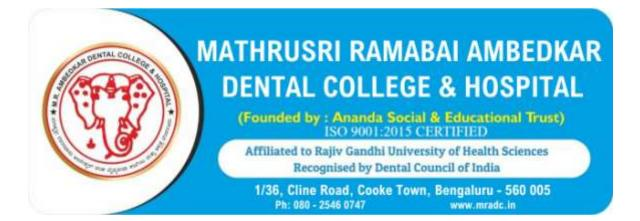






Page | 25

P.R.P. PRINCIPAL



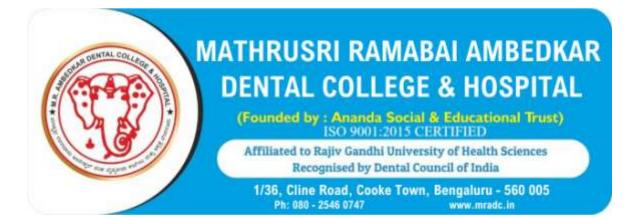
SEMINAR ROOM – DEPT OF ORAL SURGERY



SEMINAR ROOM – DEPT OF ORAL MEDICINE AND RADIOLOGY



PRINCIPAL M.R. Ambedkar Dental College & Hospital Bengaluru - 560 005



SEMINAR ROOM – DEPT OF CONSERVATIVE DENTISTRY




SEMINAR ROOM – DEPT OF PUBLIC HEALTH DENTISTRY



P.R.P.

PRINCIPAL M.R. Ambedkar Dental College & Hospital Bengaluru - 560 005




SEMINAR ROOM – DEPT OF PEDODONTICS



P.R.P.

PRINCIPAL M.R. Ambedkar Dental College & Hospital Bengaluru - 560 005



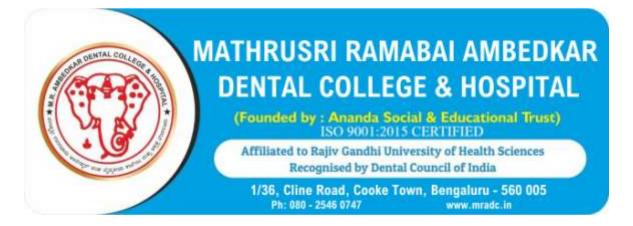
SEMINAR ROOM – DEPT OF PERIODONTICS





P.R.P.

PRINCIPAL M.R. Ambedkar Dental College & Hospital Bengaluru - 560 005



Skill Labs – We have well equipped laboratories with required equipments and infrastructure for UG and PG curriculum.

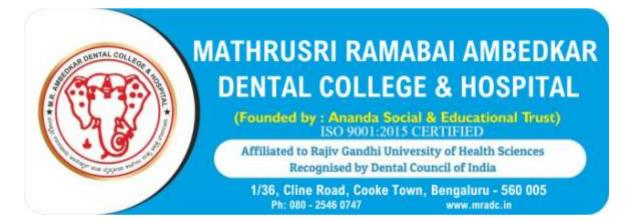
DEPARTMENT OF CONSERVATIVE DENTISTRY UG PRE-CLINICAL LAB








P.R.P.L PRINCIPAL M.R. Ambedkar Dental College & Hospital Bengaluru - 560 005



DEPARTMENT OF CONSERVATIVE DENTISTRY PRE-CLINICAL

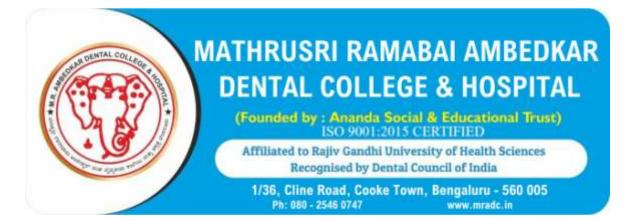
PG LAB





P.R.P. P

PRINCIPAL M.R. Ambedkar Dental College & Hospital Bengaluru - 560 005



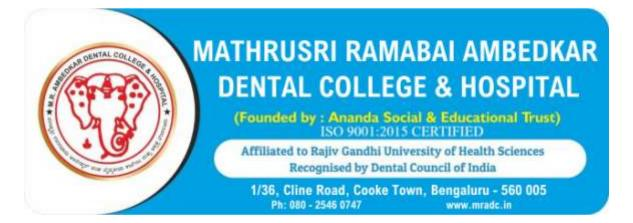
DEPARTMNET OF PROSTHODONTICS PRE-CLINICAL UG LAB








P.R.P. PRINCIPAL M.R. Ambedkar Dental Cellege & Hospital Bengaluru - 560 005




DEPARTMNET OF PROSTHODONTICS PRE-CLINICAL PG LAB





P.R.P.

PRINCIPAL M.R. Ambedkar Dental College & Hospital Bengaluru - 560 005



DEPARTMENT OF ORTHODONTICS AND PEDODONTICS

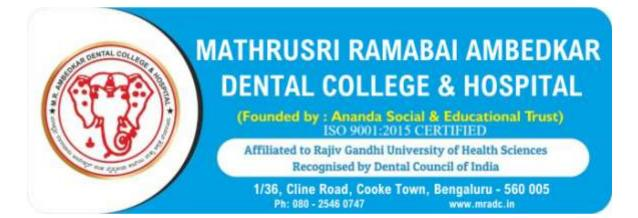
PRE-CLINICAL UG LAB








M.R. Ambedkar Dental College & Hospital Bengaluru - 560 005



DEPARTMENT OF ORTHODONTICS AND PEDODONTICS


PRE-CLINICAL PG LAB





P.R.P.L P

PRINCIPAL M.R. Ambedkar Dental College & Hospital Bengaluru - 560 005




BASIC LIFE SUPPORT LAB






PRINCIPAL M.R. Ambedkar Dental College & Hospital Bengaluru - 560 005



DENTAL MUSEUM




P.R.P.L P



DENTAL MUSEUM




P.R.P.L P




DEPARTMENT OF MICROBIOLOGY

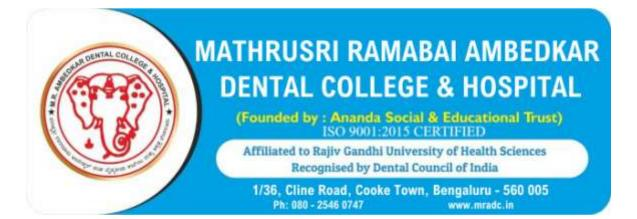




MICROBIOLOGY PRACTICAL HALL




P.R.P.



MICROBIOLOGY PRACTICAL HALL

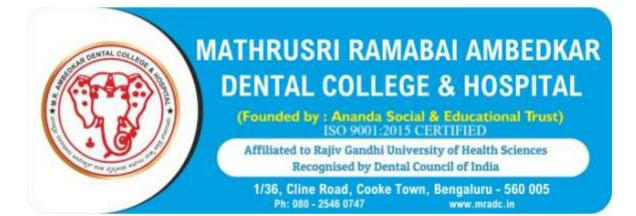


P.R.P.






P.R.P.L






P.R.P.L PRINCIPAL M.R. Ambedkar Dental College & Hospital Bengaluru - 560 005


f





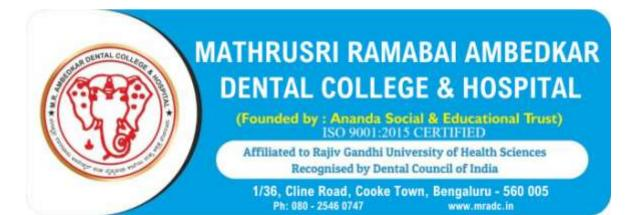



















DEPARTMENT OF PATHOLOGY




Latitude 13.02258824°

Local 12:53:47 PM GMT 07:23:47 AM Longitude 77.6140193°

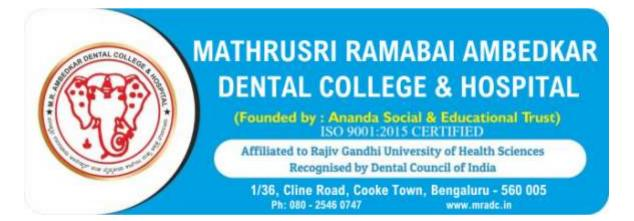
Altitude 11.13 meters Monday, 21.11.2022

P.R.P.L f



PATHOLOGY PRACTICAL HALL






PATHOLOGY PRACTICAL HALL



P.R.P.L








Latitude 13.0212929° Local 12:48:17 PM GMT 07:18:17 AM

Longitude 77.6157893°

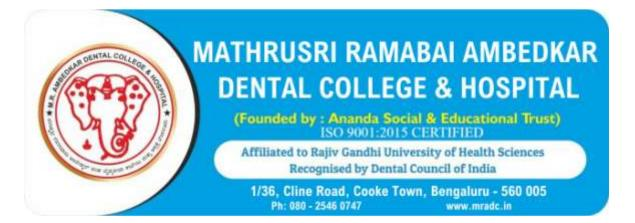
Altitude 11.13 meters Monday, 21.11.2022



P.R.P. p



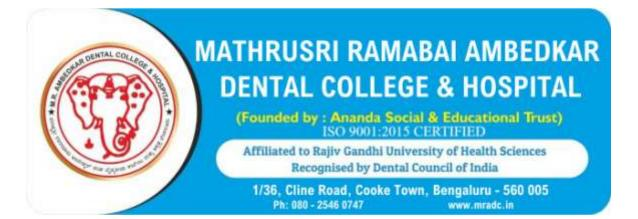






Local 12:48:54 PM GMT 07:18:54 AM Altitude 11.13 meters Monday, 21.11.2022

P.R.P.L P PRINCIPAL






#30-A, NEAR DR.AMBEDKAR MEDICAL COLLEGE, SHAMPUR MAIN ROAD, Gandhi Nagar, Kadugondanahalli, Bengaluru, Karnataka 560045, India

Latitude 13.02267688°

Local 12:48:30 PM GMT 07:18:30 AM Longitude 77.61409027°

Altitude 11.13 meters Monday, 21.11.2022



DEPARTMENT OF PHARMACOLOGY




Latitude 13.02243132°

Local 12:54:04 PM GMT 07:24:04 AM Longitude 77.6138308°

Altitude 11.13 meters Monday, 21.11.2022






PHARMACOLOGY PRACTICAL HALL




P.R.P.



PHARMACOLOGY PRACTICAL HALL




P.R.P.L P



DEPARTMENT OF BIOCHEMISTRY



P.R.P.



BIOCHEMISTRY LABORATORY

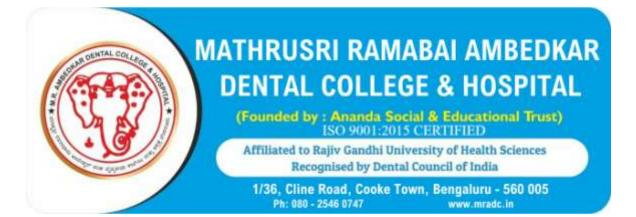


Dr. B.r. Ambedkar Medical College Medical College And Lab, Gandhi Nagar Kadugondanahalli, Bengaluru, Karnataka 560045, India

Latitude 13.02218221°

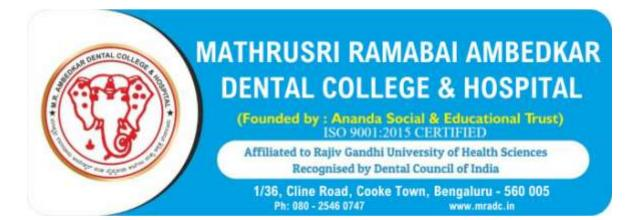
Local 12:56:41 PM GMT 07:26:41 AM Longitude 77.61374103°

Altitude 11.13 meters Monday, 21.11.2022



BIOCHEMISTRY LABORATORY







BIOCHEMISTRY LABORATORY




P.R.P.L f



DEPARTMENT OF PHYSIOLOGY




P.R.P.




PHYSIOLOGY PRACTICAL HALL




P.R.P.



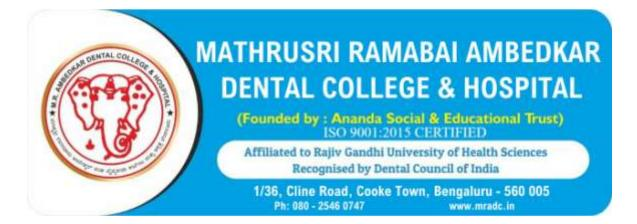
DEPARTMENT OF ANATOMY






ANATOMY DISSECTION HALL













P.R.P.L f







P.R.P.L P












HAEMATOLOGY LAB







P.R.P. PRINCIPAL M.R. Ambedkar Dental Cellege & Hospital Bengaluru - 560 005



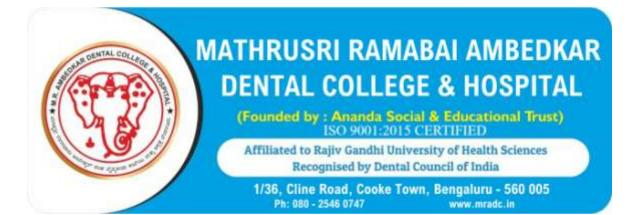
PROSTHODONTICS CERAMIC LAB





PROSTHODONTICS CASTING LAB






CONSERVATIVE DENTISTRY CERAMIC LAB




PRINCIPAL M.R. Ambedkar Dental College & Hospital Bengaluru - 560 005

P



CONSERVATIVE DENTISTRY CERAMIC LAB

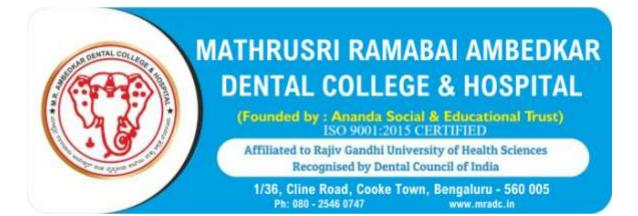




CONSERVATIVE DENTISTRY CASTING LAB




P.R.P.L P PRINCIPAL M.R. Ambedkar Dental College & Hospital Bengaluru - 560 005



CONSERVATIVE DENTISTRY CASTING LAB






ORAL MEDICINE & RADIOLOGY UG CLINIC



ORAL MEDICINE & RADIOLOGY PG CLINIC



PRINCIPAL M.R. Ambedkar Dental College & Hospital Bengaluru - 560 005



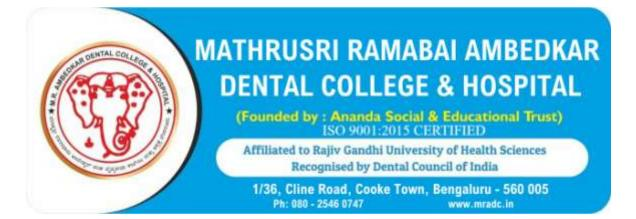
ORAL & MAXILLOFACIAL SURGERY UG CLINIC



ORAL & MAXILLOFACIAL SURGERY PG CLINIC



P.R.P.L 1



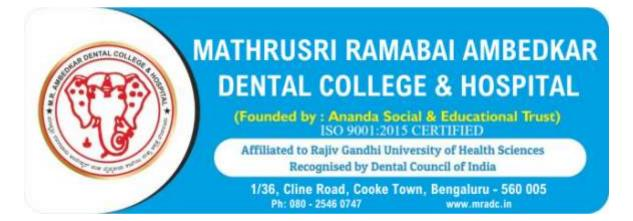
PUBLIC HEALTH DENTISTRY UG CLINIC




PUBLIC HEALTH DENTISTRY PG CLINIC



M.R. Ambedkar Dental College & Hospital Bengaluru - 560 005




ORTHODONTICS & DENTOFACIAL ORTHOPAEDICS UG CLINIC



ORTHODONTICS & DENTOFACIAL ORTHOPAEDICS PG CLINIC



PRINCIPAL M.R. Ambedkar Dental College & Hospital Bengaluru - 560 005



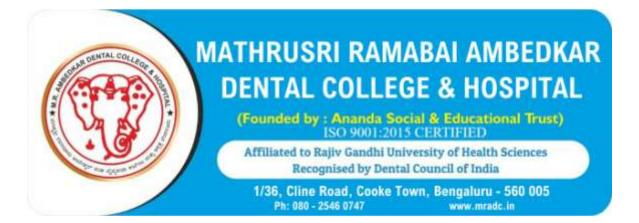
PERIODONTICS UG CLINIC



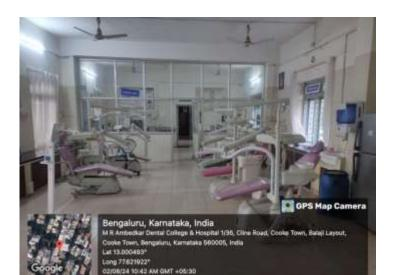
PERIODONTICS PG CLINIC



PRINCIPAL M.R. Ambedkar Dental College & Hospital Bengaluru - 560 005



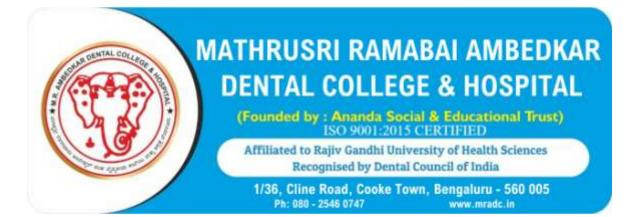
ORAL AND MAXILLOFACIAL PATHOLOGY AND MICROBIOLOGY CLINIC& RESEARCH ROOM









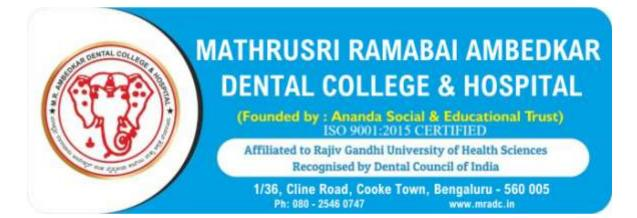


PROSTHODONTICS, CROWN & BRIDGE UG CLINIC



PROSTHODONTICS, CROWN & BRIDGE PG CLINIC






CONSERVATIVE DENTISTRY & ENDODONTICS UG CLINIC



CONSERVATIVE DENTISTRY & ENDODONTICS PG CLINIC




P.R.P.



PEDOODNTICS AND PREVENTIVE DENTISTRY UG CLINIC




PEDOODNTICS AND PREVENTIVE DENTISTRY PG CLINIC



P.R.P.

PRINCIPAL M.R. Ambedkar Dental College & Hospital Bengaluru - 560 005




MAJOR OT THEATRE



MINOR OT THEATRE







INTENSIVE CARE UNIT



P.R.P.



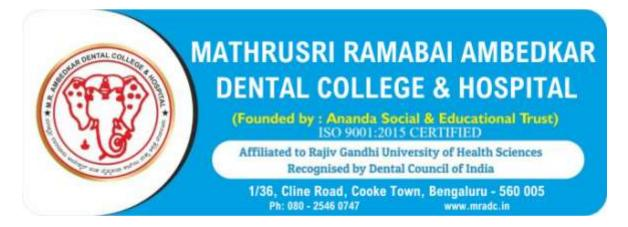
MALE WARDS



FEMALE WARDS



PRINCIPAL M.R. Ambedkar Dental College & Hospital Bengaluru - 560 005




ORAL IMPLANTOLOGY CLINIC

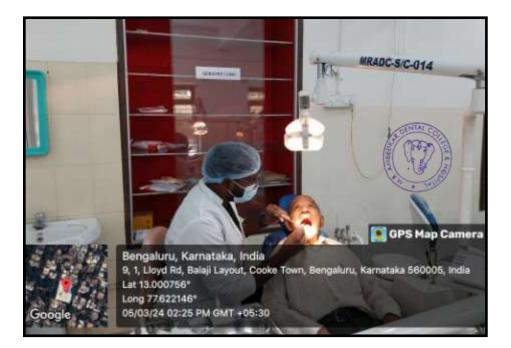





P.R.P.



GERIATRIC CLINIC




P.R.P.



COMPREHENSIVE DENTAL CLINIC









galluru, Kamataka, India nteeliku Canta College & Houstel 1/30, Cline Roat, Cooke Town, Kelal I, Cooke Town, Bengeluru, Kamatuka 660005, India 2004837 77621822*

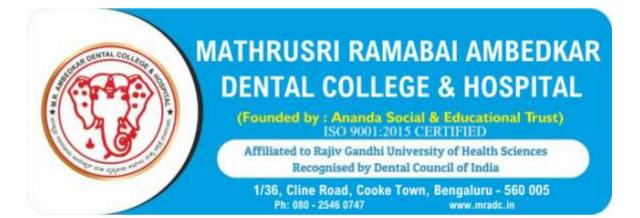


21, 21, Lloyd Rd, Sagayapuram, Cooke Town, Bengaluru, Karnataka 560005, India

Latitude 13.0004482° Local 10:28:54 AM GMT 04:58:54 AM Longitude 77.6221641° Altitude 822.7 meters Friday, 06-17-2022 P.R.P.


PRINCIPAL M.R. Ambedkar Dental College & Hospital Bengaluru - 560 005

Page | 92



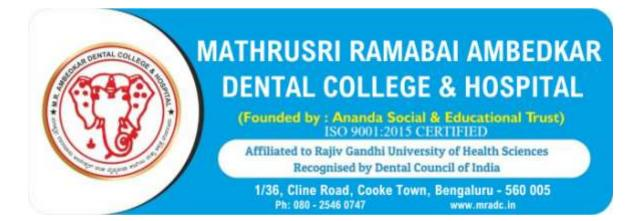
SPECIAL HEALTH CARE NEEDS CLINIC







P.R.P. P PRINCIPAL M.R. Ambedkar Dental College & Hospital Bengaluru - 560 005

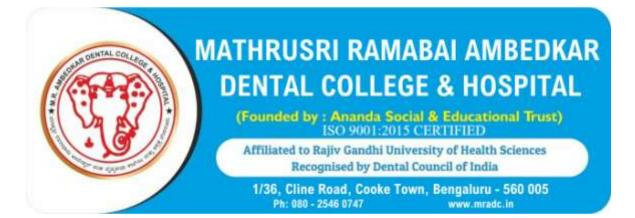


TOBACCO CESSATION CLINIC






P.R.P. P




ESTHETIC CLINIC





0 - 2546 0747 W

FORENSIC DENTISTRY






0:22 AM GMT +05:30

P.R.P.

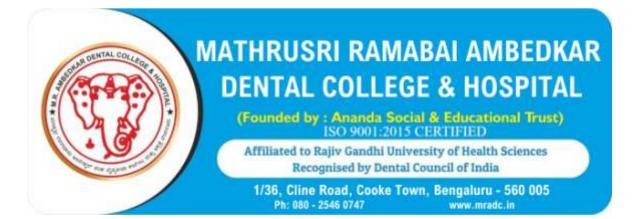




LASER CLINIC



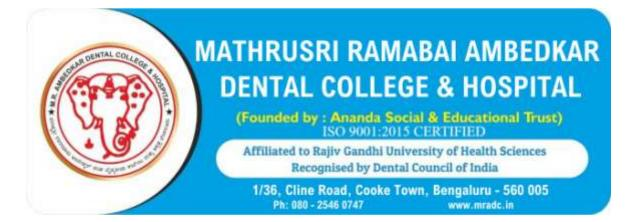
P.R.P.L P



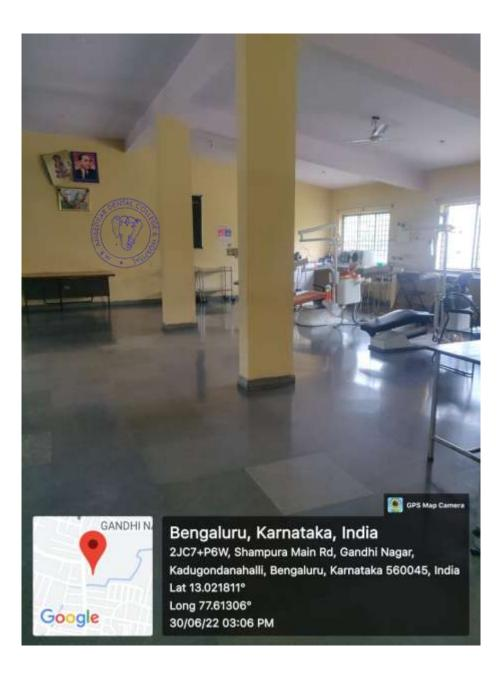
PRIMARY HEALTH CARE CENTRES


SATELLITE CENTER – DR B R AMBEDKAR MEDICAL COLLEGE AND HOSPITAL



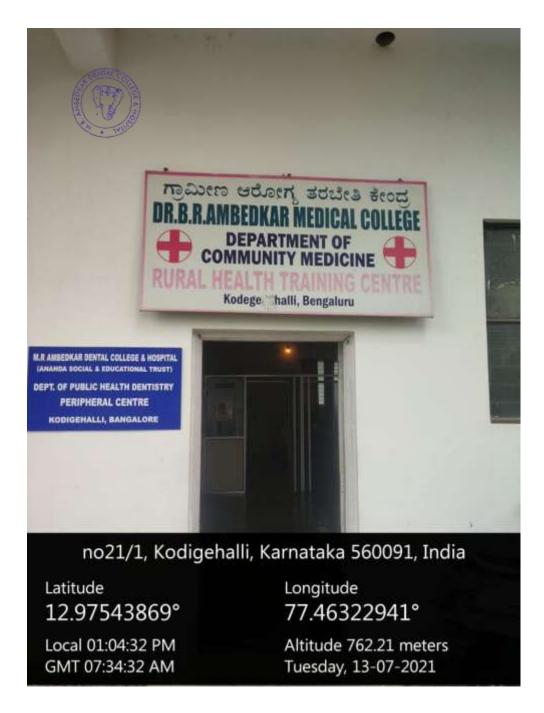


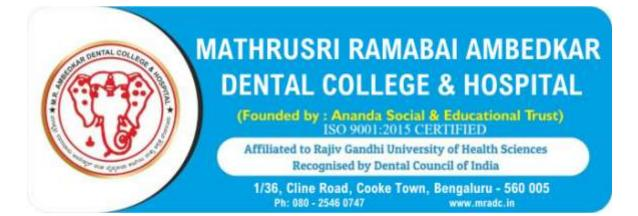
SATELLITE CENTER – DR B R AMBEDKAR MEDICAL COLLEGE AND HOSPITAL





RURAL HEALTH TRAINING CENTRE – KODIGEHALLI





RURAL HEALTH TRAINING CENTRE – KODIGEHALLI

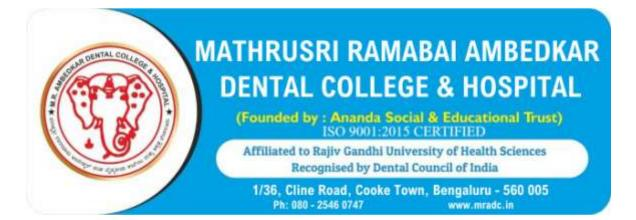


no21/1, Kodigehalli, Karnataka 560091, India

Latitude 12.97537197° Longitude 77.46325251°


Local 01:19:45 PM GMT 07:49:45 AM Altitude 767.14 meters Tuesday, 13-07-2021

P.R.P. PRINCIPAL M.R. Ambedkar Dental College & Hospital Bengaluru - 560 005



RURAL HEALTH CENTRE – SATHNUR





MOBILE DENTAL UNIT




9, 1, Lloyd Rd, Balaji Layout, Cooke Town, Bengaluru, Karnataka 560005, India

Local 09:31:18 AM GMT 04:01:18 AM Longitude 77.622235°

Altitude 984.6 meters Wednesday, 10-13-2021

> PRINCIPAL M.R. Ambedkar Dental College & Hospital Bengaluru - 560 005

ORPH



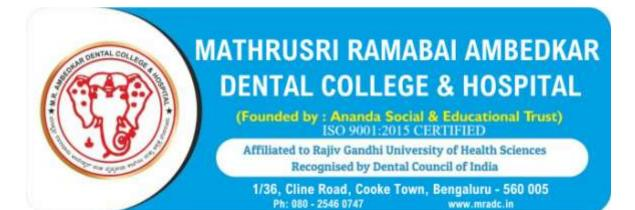
MOBILE DENTAL UNIT



9, 1, Lloyd Rd, Balaji Layout, Cooke Town, Bengaluru, Karnataka 560005, India

Latitude Longitude 13.00062666666669 77.6220866666668° ° Altitude 955.7 meters Local 09:33:10 AM Wednesday, 10-13-2021

GMT 04:03:10 AM



MOBILE DENTAL UNIT

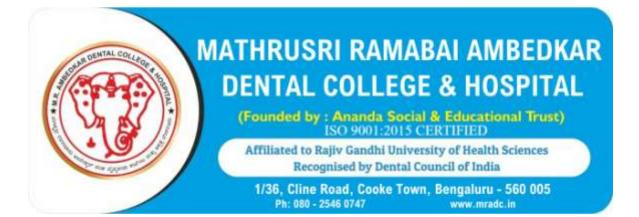


21, 21, Lloyd Rd, Sagayapuram, Cooke Town, Bengaluru, Karnataka 560005, India

Latitude 13.0005524° Longitude 77.6219947°


Local 09:31:54 AM GMT 04:01:54 AM Altitude 829.6 meters Wednesday, 10-13-2021


P.R.P. PRINCIPAL M.R. Ambedkar Dental College & Hospital Bengaluru - 560 005



LIBRARY AND TELECONFERENCE FACILITY

UNDER GRADUATE SECTION

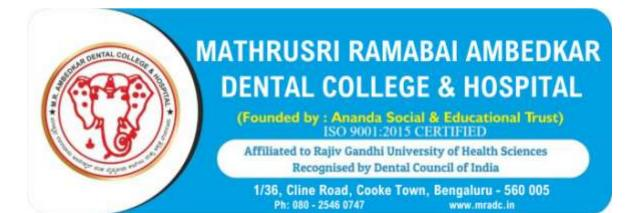




POSTGRADUATE SECTION




P.R.P.L



FACULTY SECTION






OWN BOOK READING SECTION




P.R.P.L






P.R.P. P PRINCIPAL M.R. Ambedkar Dental College & Hospital Bengaluru - 560 005



DIGITAL LIBRARY



P.R.P.L f




PHOTOCOPYING SECTION





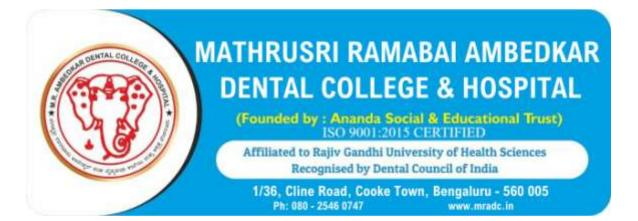
P.R.P.L P



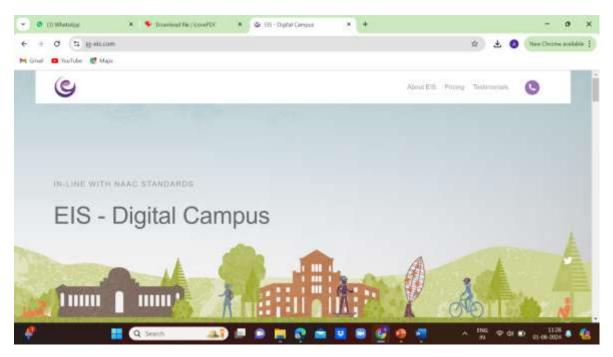
NEWS PAPER READING SECTION





P.R.P.L f



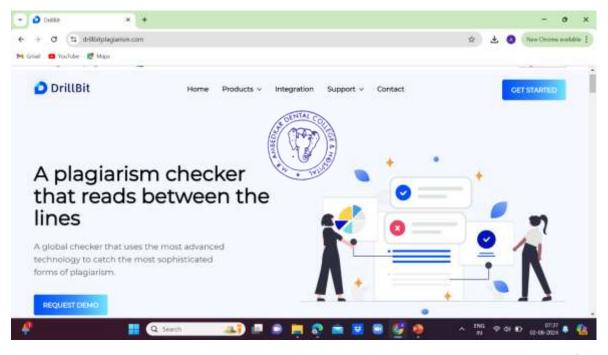
SOFTWARES



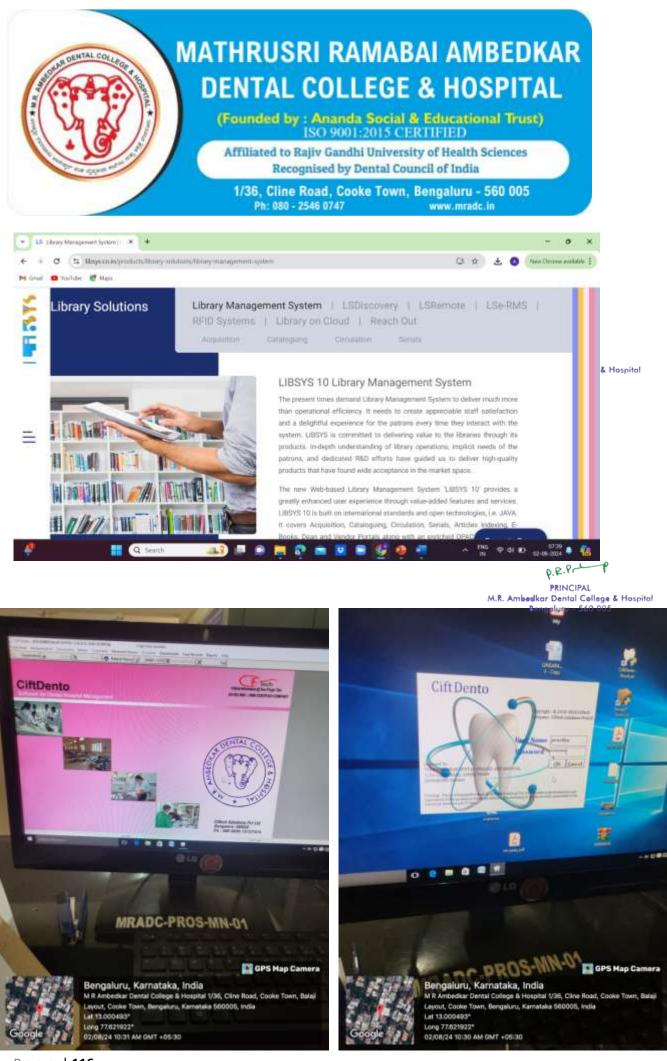




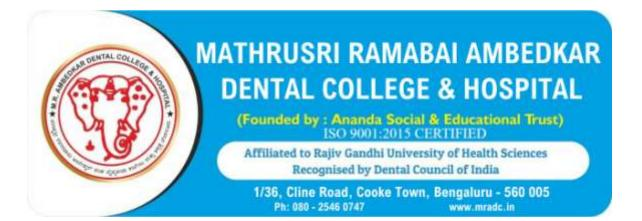


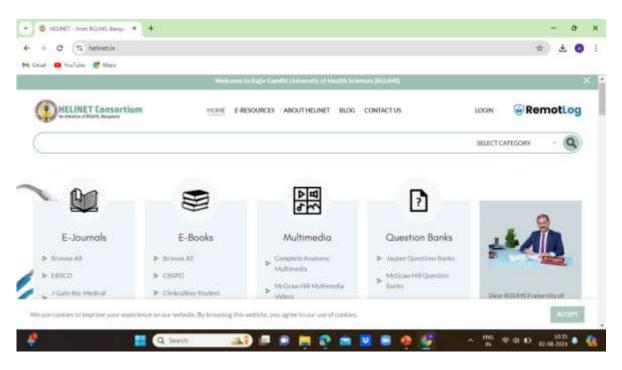


P.R.P.L P




Page | 116









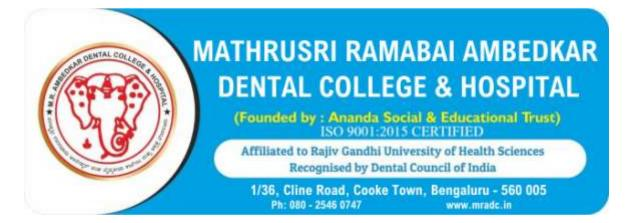


ICT ENABLED AUDITORIUM





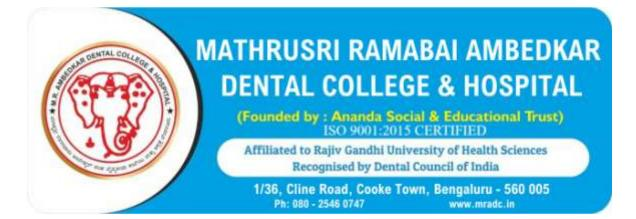
P.R.P.L PRINCIPAL M.R. Ambedkar Dental College & Hospital Bengaluru - 560 005



SKILL LABS AND SIMULATION CENTRE

SKILL LAB








Ground Floor, 'B' Wing, Medical College Block,, Dr. B.R. Ambedkar Medical College,, Kadugondanahalli, Gandhi Nagar, Kadugondanahalli, Bengaluru, Karnataka 560045, India

Latitude 13.0225585° Local 01:17:17 PM

Local 01:17:17 PM GMT 07:47:17 AM Longitude 77.61367052° Altitude 11.13 meters Monday, 21.11.2022



P.R.P.L f PRINCIPAL M.R. Ambedkar Dental College & Hospital Bengaluru - 560 005

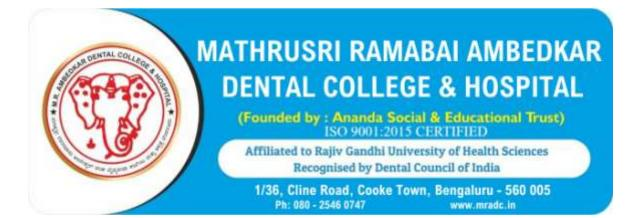


PRE - CLINICAL PROSTHODONTIC

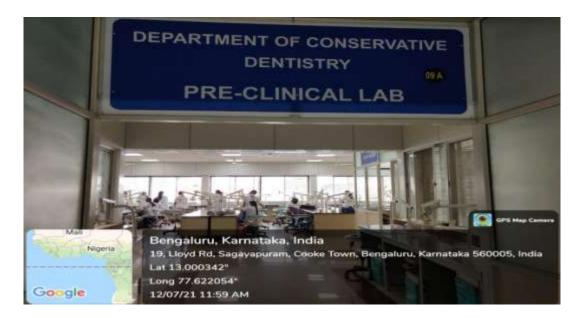








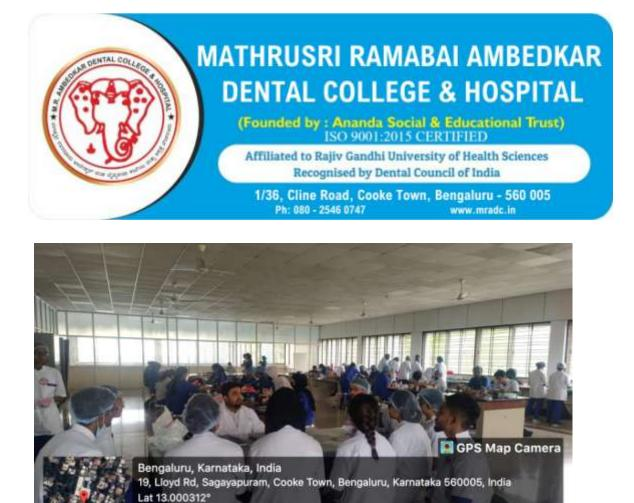
PRE - CLINICAL CONSERVATIVE DENTISTRY



PRE – CLINICAL PROSTHODONTICS








P.R.P.

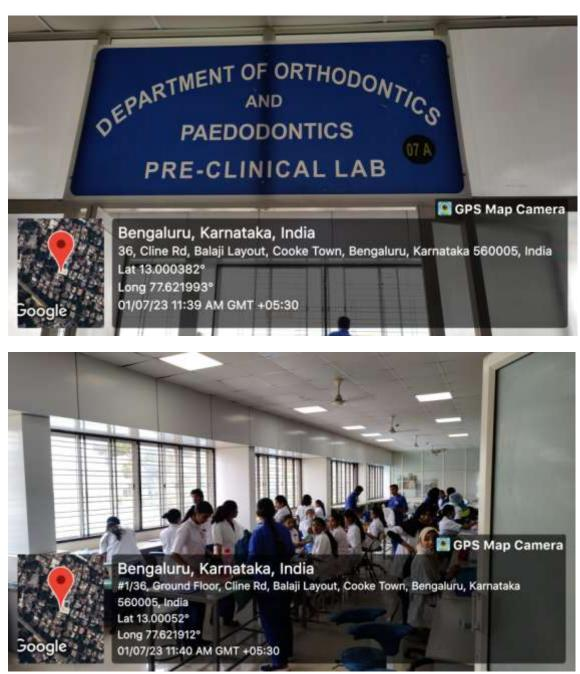
Long 77.622107°

21/07/23 11:30 AM GMT +05:30







PRE – CLINICAL ORTHODONTICS AND PAEDODONTICS








PROSTHODONTICS CERAMIC LAB





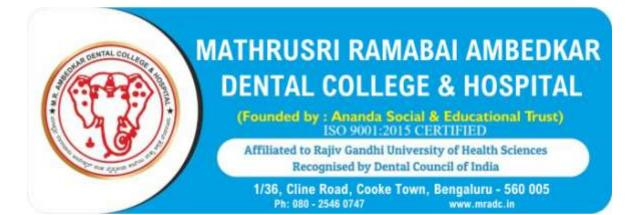


PROSTHODONTICS CASTING LAB





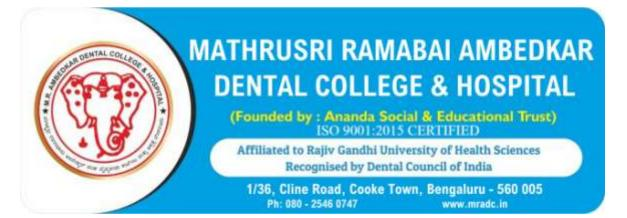
P.R.P.L P



CONSERVATIVE DENTISTRY CERAMIC LAB

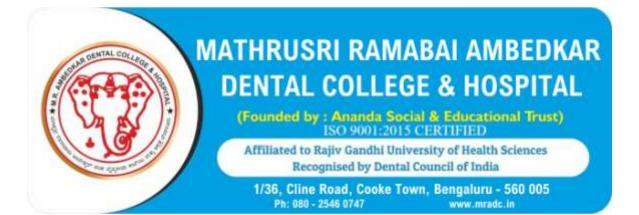










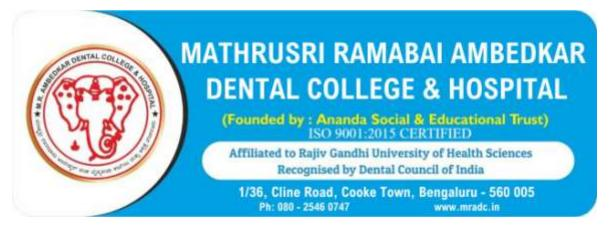


CONSERVATIVE DENTISTRY CASTING LAB






P.R.P.







P.R.P.L P




Animal House – A conventional central animal house facility is available in DR. B.R Ambedkar Medical College and Hospital Campus for the teaching, training and research facilities to meet the growing demand for high quality laboratory animals in emergent field of experimental pharmacology and medicine.
















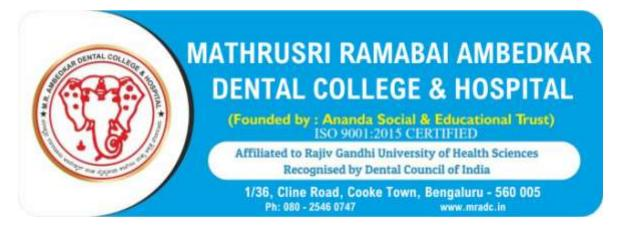
P.R.P. P

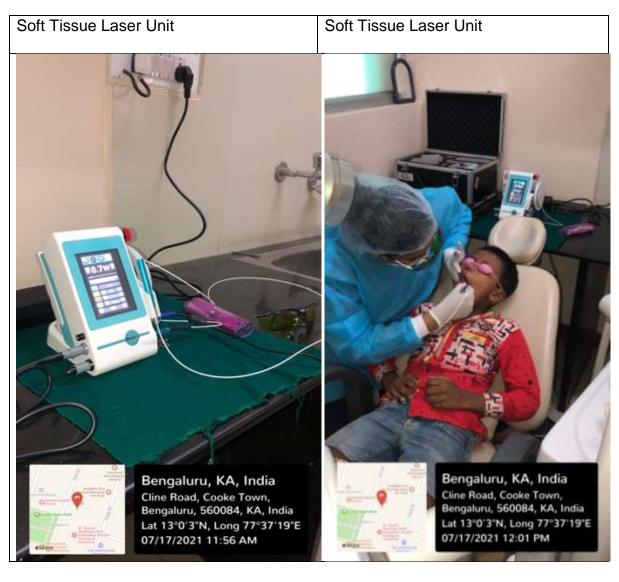


EQUIPMENT PHOTOS

Conscious sedation Unit	Portable X Ray Unit

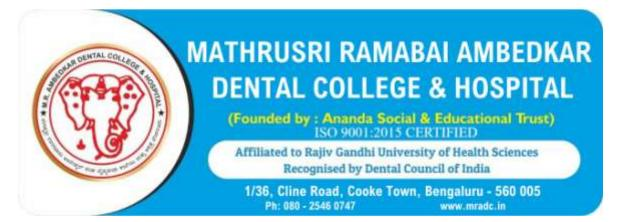


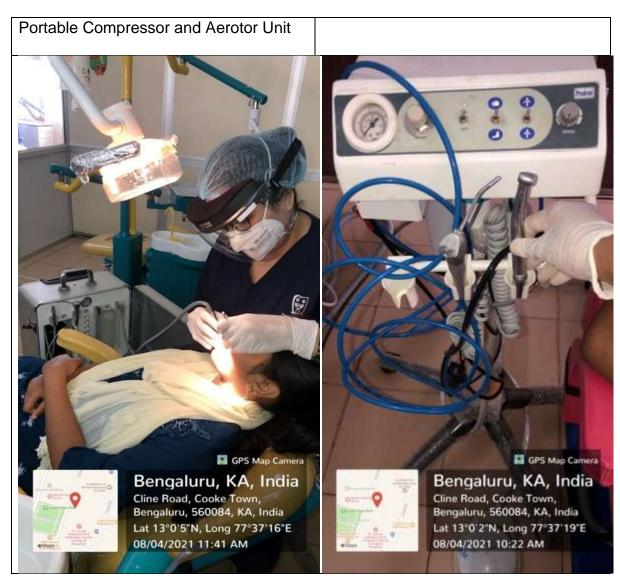






P.R.P. PRINCIPAL

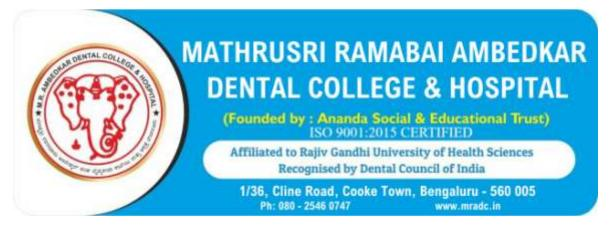




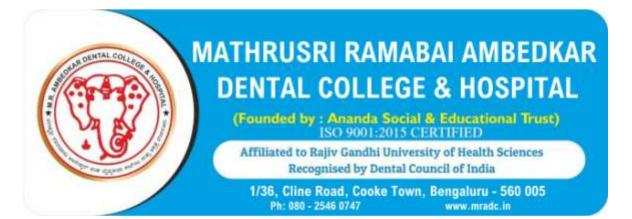


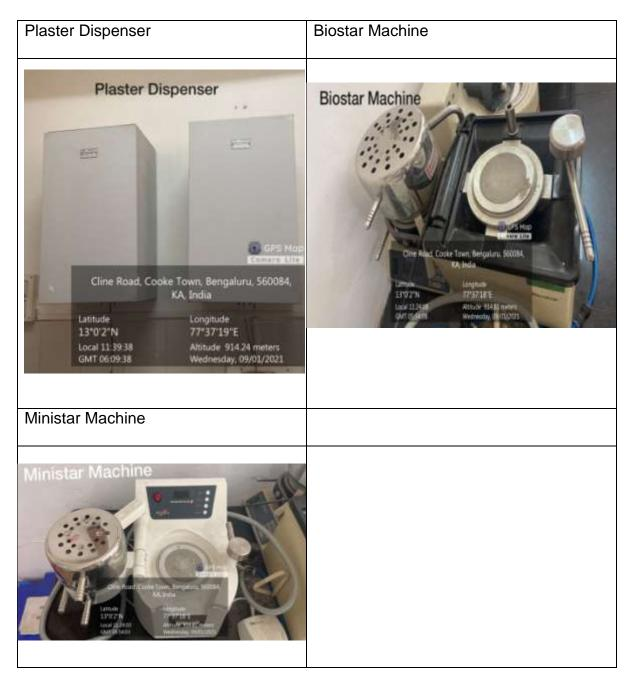
P.R.P.L





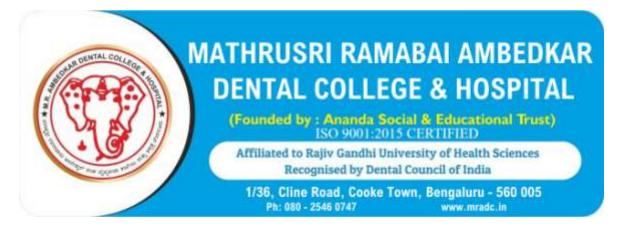









P.R.P.L P








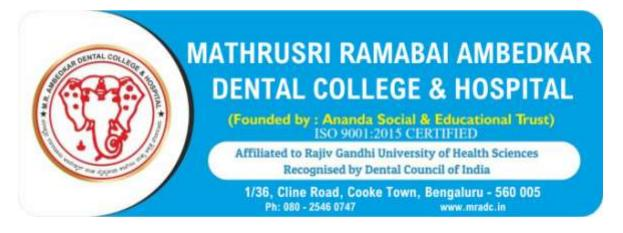
P.R.P. P



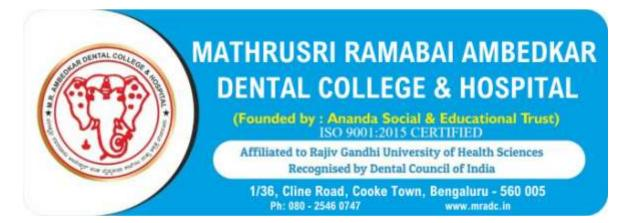




P.R.P.L







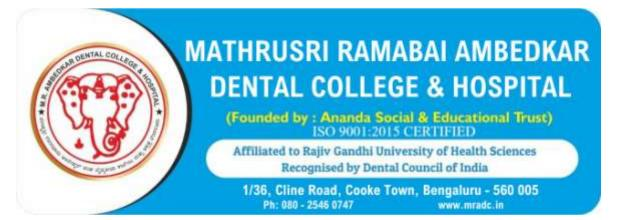


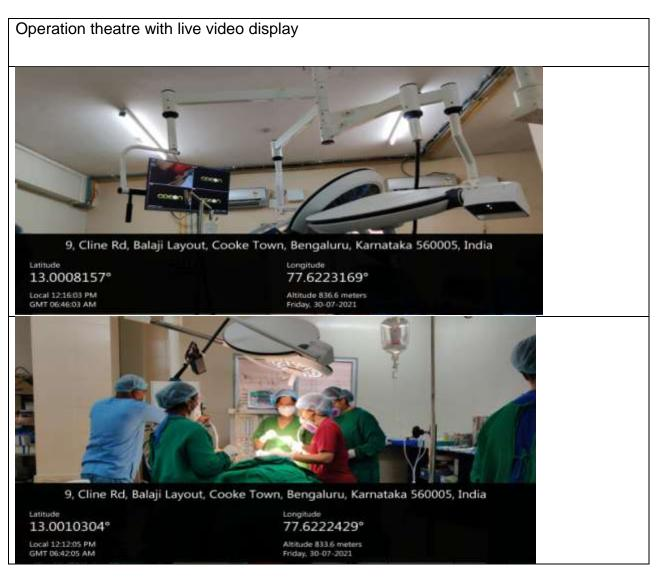
Research Microscope




P.R.P.L P PRINCIPAL M.R. Ambedkar Dental College & Hospital Bengaluru - 560 005













Stereomicroscope	Semi-Automated Biochemical Analyzer
Fully automated Microtome	
	Image: Sector





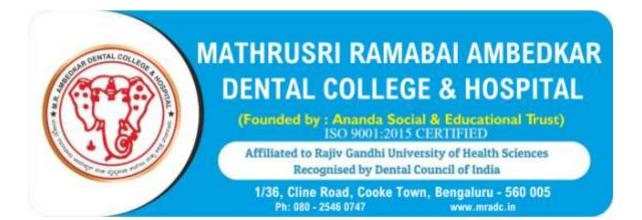










P.R.P.L P










Laser	
Bengaluru, Karnataka, India Department of Periodontics, M. R. Ambedkar dental college & Hospital, Cline Rd, Balaji Layout, Cooke Town, Bengaluru, Karnataka 560005, India Lat 13.000905* Long 77.621882*	Conceller Conceller
Bengaluru, Karnataka, India Bengaluru, Karnataka, India <td></td>	












P.R.P.L P

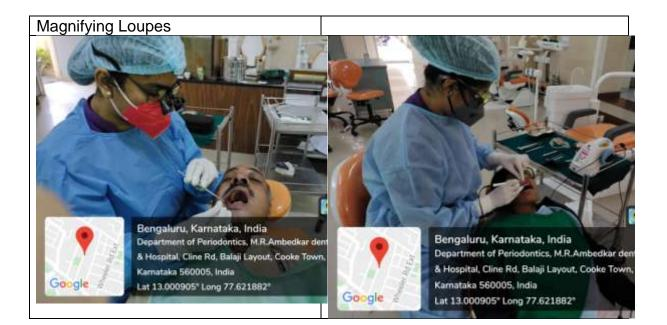






P.R.P.L PRINCIPAL M.R. Ambedkar Dental College & Hospital Bengaluru - 560 005







P.R.P.L f PRINCIPAL M.R. Ambedkar Dental College & Hospital Bengaluru - 560 005